


Materials you will Need:


- A printed out version of this pattern.
- 1/2 color A
- 1/4 color B
- thread
- 16 19 inches elastic
- * You can replace the fleece for knit this pattern works with other fabric!

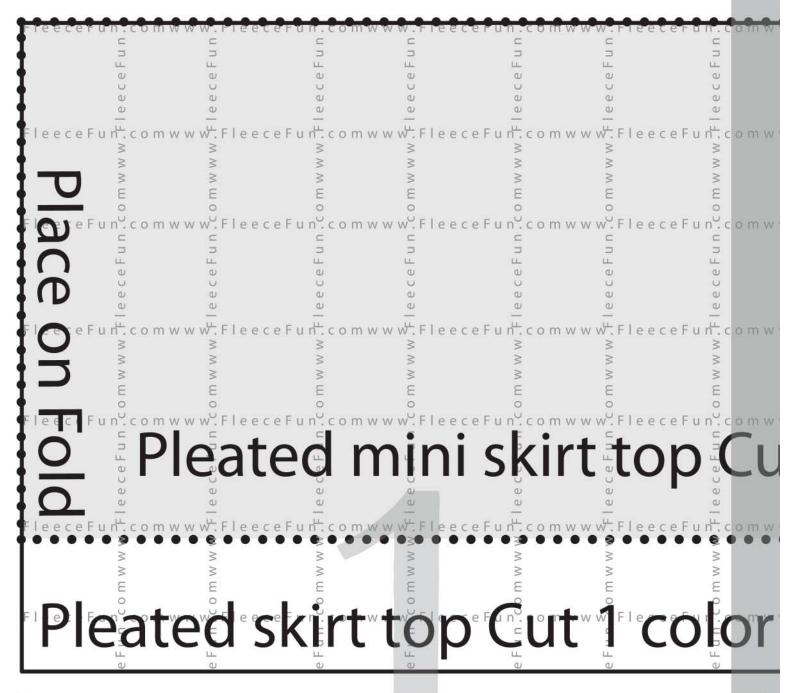


Your Business Could be Here. Contact Us for Special Ad Placement

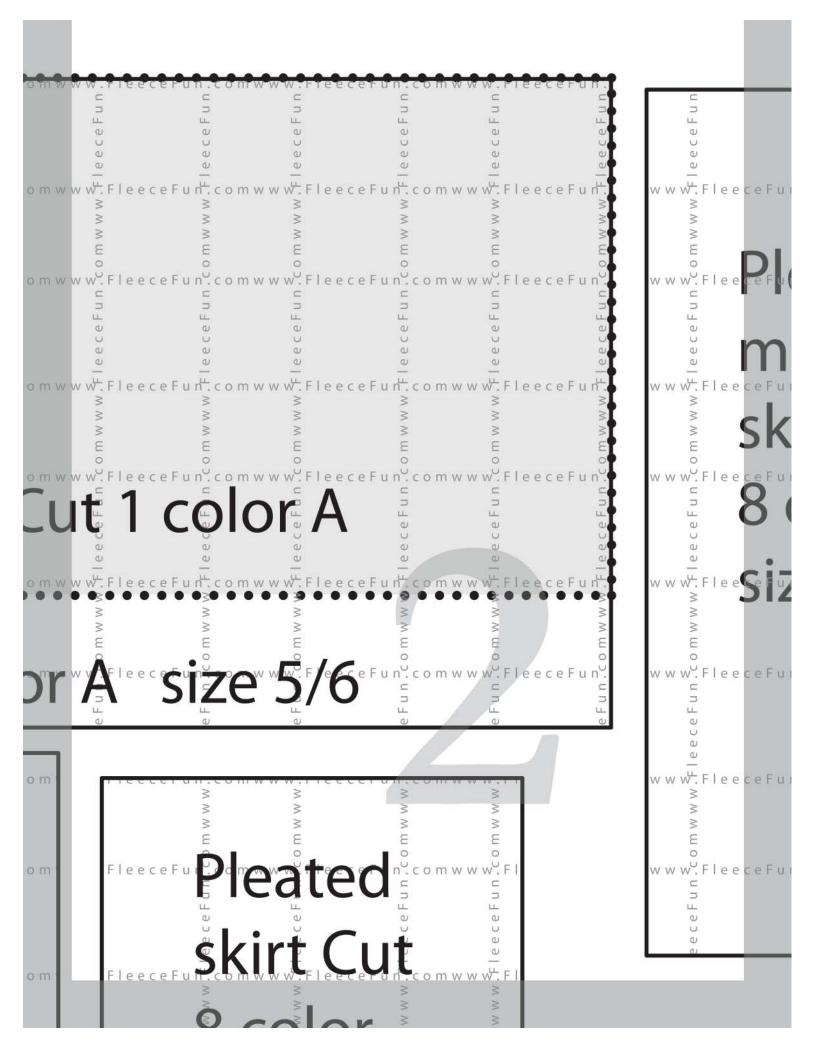
Map 6 pieces

Confused on how to assemble the pattern?
No worries!
Just go to
http://www.fleecefun.com/pattern-assembly-instructions.html
for an easy step by step video to show you how to assemble the pattern.





FleeceFun.comwww.fleeceFun.comwww.fleeceFun.com





Pleated

PleeceFun Managuide

FleeceFun Managuide

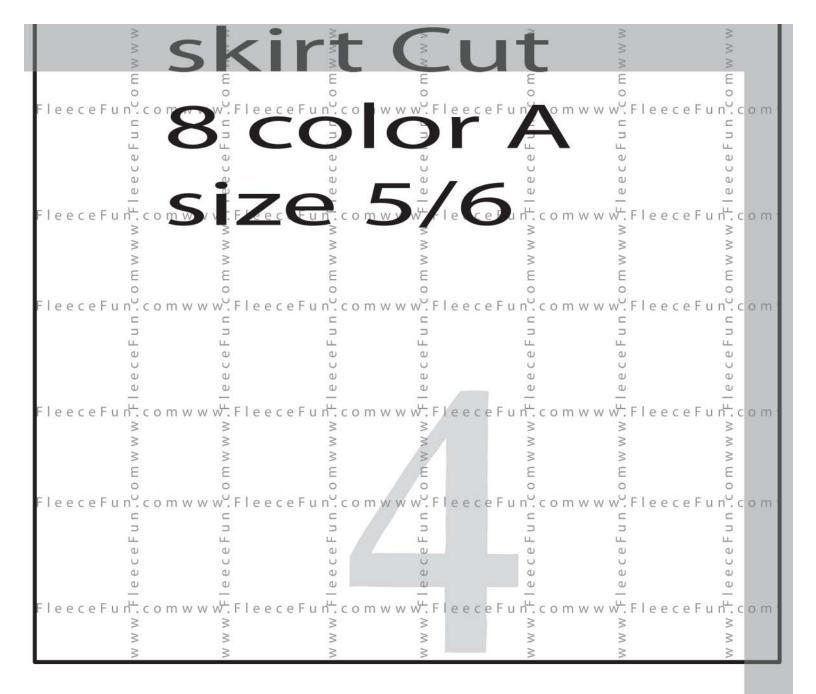
Size 5/6

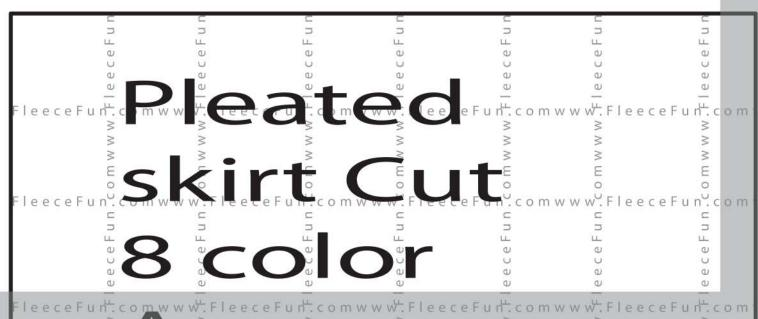
FleeceFun Managuide

FleeceFun Managuide

Size 5/6

FleeceFun M





Ε 0 leeceFun.comwww.Fl FleeceFun \supset 3 \supset Ц. L L U U U U O FleeceFu Size 5/6 3 3 3 Ε 0 J J LL LL. U D P U U U 3 3 3 3 E Ε 0 0 _ J L U U 0 U 0 0 ≥ ≥ 3 ≥ Ε 0 comwww.FleeceFun.comwww.Fl \subseteq 3 J O U U U (U) U U 3 × × 3 \geq Ε Ε 0 0 0 comwww.FleeceFun.comwww.Fl \subseteq 3 5 U D Φ U

o m

2 12

o m

.

o m

o m

