


Materials you will Need:


- A printed out version of this pattern.
- 1/2 color A
- 1/3 color B
- thread
- 16 22 inches elastic
- * You can replace the fleece for knit this pattern works with other fabric!




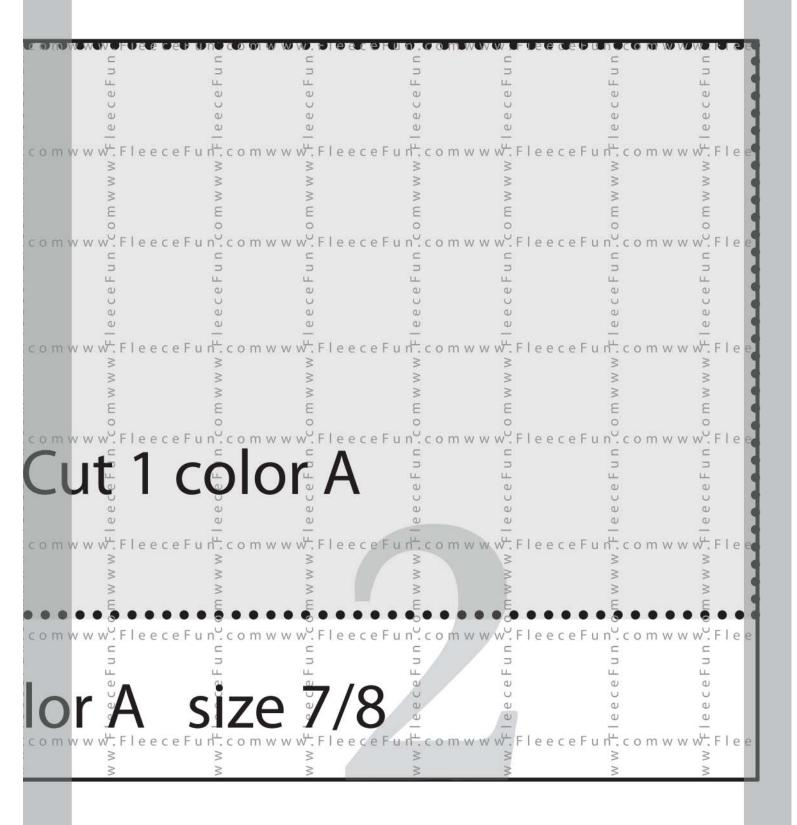
Your Business Could be Here. Contact Us for Special Ad Placement

Map 9 pieces

Confused on how to assemble the pattern?
No worries!
Just go to
http://www.fleecefun.com/pattern-assembly-instructions.html
for an easy step by step video to show you how to assemble the pattern.







FleeceFurt.comwww.FleeceFurt.comwww.Flee

Pleated

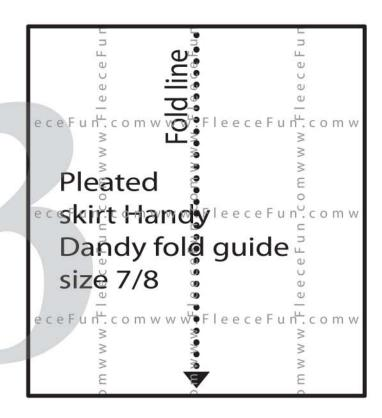
Skirt Handy

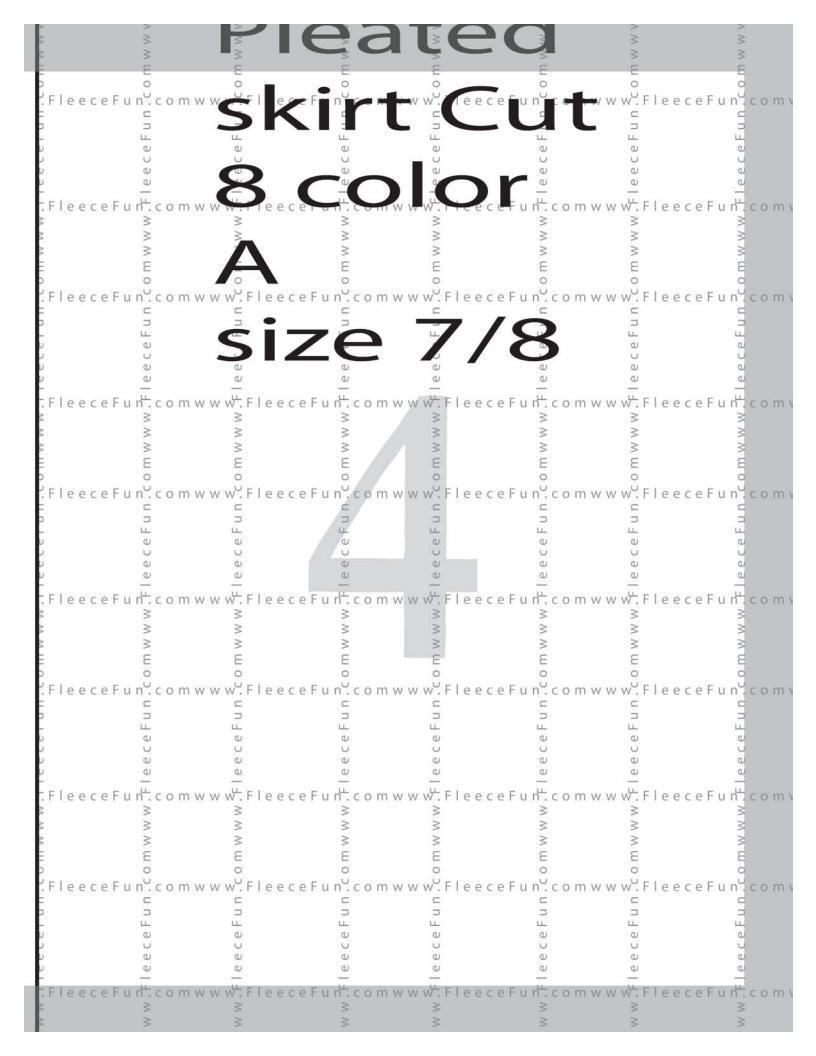
PeceFun.comwww.FleeceFun.comw

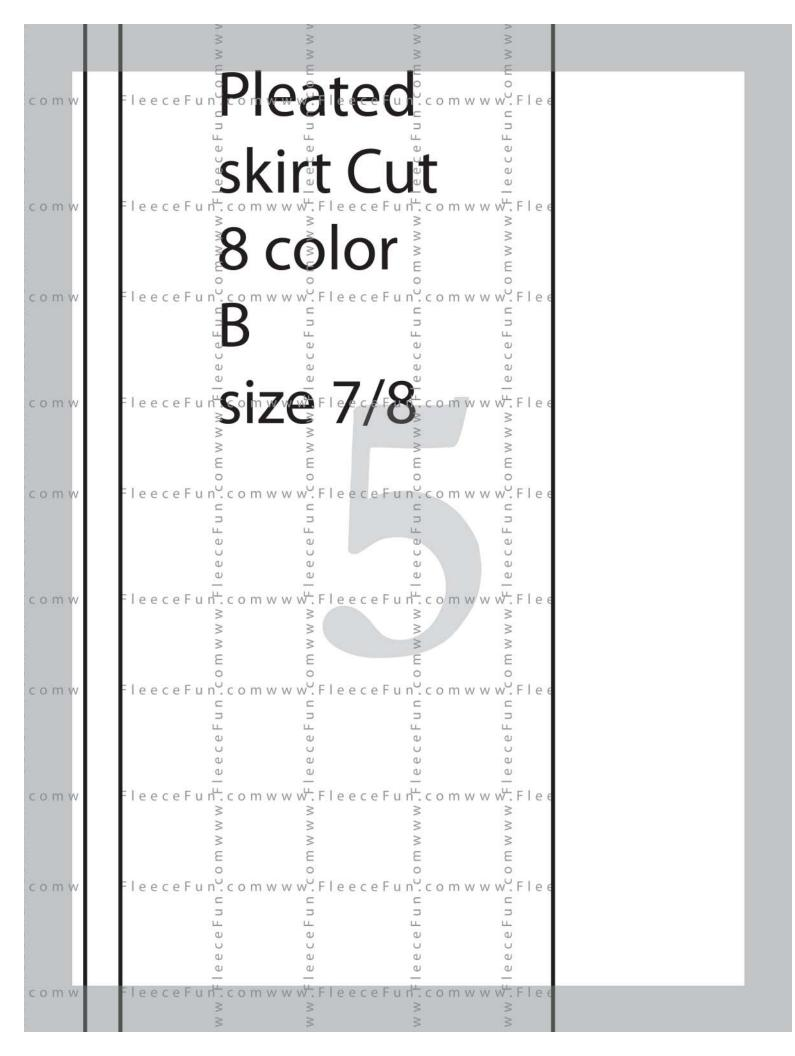
Dandy fold guide

size 7/8


PeceFun.comwww.FleeceFun.comw







where at each skirt Cut FleeceFun.comwww.FleeceFun.comwww.FleeceFun.comwww.FleeceFun.comwww. comwww.geegeBomwww



comw

c o m w

comw


comw

comw

MAN ME CEEFUN WWW WAS FIEE CEFUN WWW WAS FIE CEFUN WWW WAS FIEE CEFUN

FleeceFunt.comwwwt.FleeceFunt.comwwwt.Flee

size 7/8



		0	— —	9	0
comw	FleeceFu	n' comww	w.FleeceFi	in comww	WFIE
C.30 (11)	1000000	>	>	>	>
		>	>	>	3
		>	>	>	>
			<u></u>	_	ć
		2	0		_
	-1	Ü			
comw	rieeceru	n.comww	w.FleeceFi	un.comww	w.Flee
(1 (2		7	_	7	5
8		i.	ш.	Ĭ.	<u></u>
0.		a)	a)	a	a a
(1		O	0	O	U
		a)	O)	ال ا	a)
S.		_	_	_	_
comw	FleeceFu	nt.comww	w.FleeceFi	u п". c o m w w	w.Flee
<u> </u>		>	>	>	≥
		>	>	>	≥
Š.		≥	>	>	≥
		E	5	E	E
		0	0	0	0
comw	FleeceFu	n comww	w.FleeceFi	in comww	w Flee
5.5.110	1000010		C		_
		n n	3	5	コ
		ш	ш /	L	LL.
		0	a l	0	a)
		9	a a	9	a o
ii e		a a	a a	a a	a
5)		-	<u> </u>		TF = 1
comw	FleeceFu	n.comww	w.FleeceFi	un.comww	W.Flee
	1	3	3	\$	3
(1	3	3	3	3
	Ŀ	3	3	3	3