

FleeceFun



Size: Baby to Adult

terms of use at anytime \*By downloading this pattern you have agreed to these terms Halloween Hat Pack 2

them just have them come to www. You may however sell completed FleeceFun.com items you have sewn from the pattern as long as on the sales tag you credit Pattern by www.fleecefun.com" and if selling on the internet you must have it in the internet description as "pattern by www.fleecefun.com<sup>°</sup>. You must also be a sole proprietorship with 3 or less empolyees. \* I reserve the right to modify the

another person - if you want to share

You may not use the files or resulting objects from patterns for obscene, ing objects from patterns for obscene, defamatory, libelous or immoral works or any other purpose which is prohib-\* You may not re-post the patterns ited by law. or tutorials to the web or email them

as your own. \*You may not modify these patterns and claim them as your own

\* You may not claim these patterns

duction to be sold in whole or in part.

Please Remember \* The free patterns are not for repro

## Price: Free!

## Puppy Size Adult

Materials you will Need:

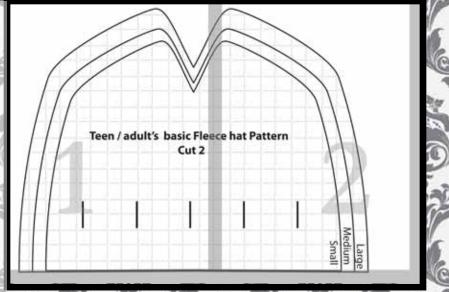
- A printed out version of this pattern.
- 1/3 yard polar fleece (you could actually make several from this)
- 1/8 contrasting fleece
- thread

You can find the instuctions here.

#### Map 2 pieces

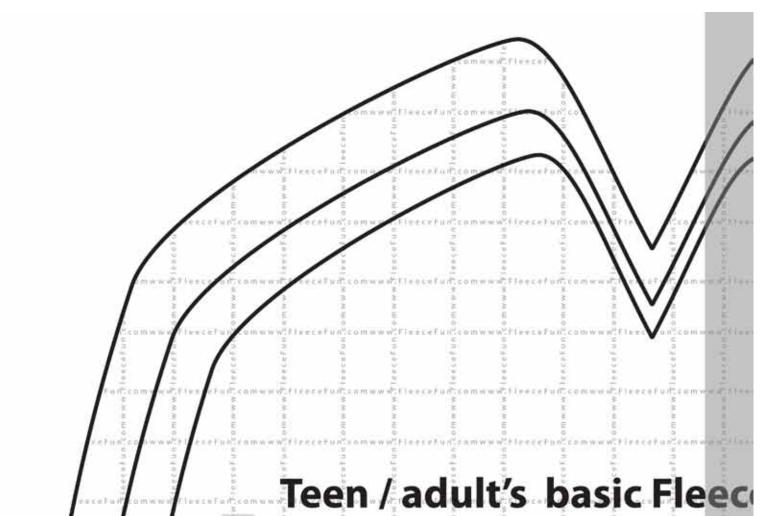
Confused on how to assemble the pattern? No worries! Just click here for an easy step by step video to show you how to as-

semble the pattern.



# You might also like:

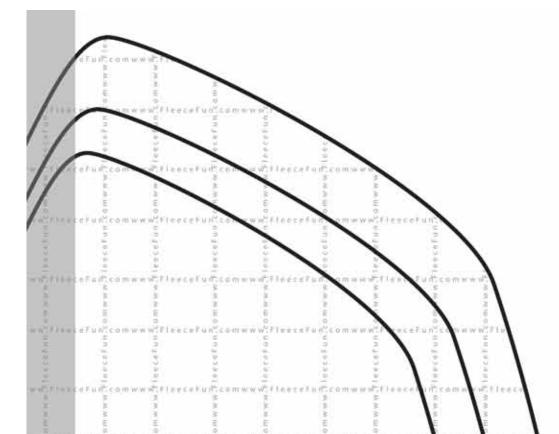




### Cut 2

A move with the set of the first of the set of the set

www.w<sup>A</sup> w<sup>A</sup> www.w<sup>A</sup> 



## ece hat Pattern

Medium

