Your ad could be here contact angel@ fleecefun.com for details

FleeceFun



Bug

Child size

A printed out version of this

1/3 yard polar fleece (you could

actually make several from this)

Materials you will Need:

1/8 contrasting fleece

You can find the instuctions here.

pattern.

thread


Size: Baby to Adult

Halloween Hat Pack 2

\*By downloading this pattern you have agreed to these terms.

empolyees. terms of use at anytime

be a sole proprietorship with 3 or less



### \* I reserve the right to modify the

# Pattern by www.neecetum.com and a selling on the internet you must have it in the internet description as "Pattern by www.fleecefun.com", You must also

### items you have sewn from the pattern - as long as on the sales tag you credit "Pattern by www.fleecefun.com" and if

### \* You may not re-post the patterns or tutorials to the web or email them another person - if you want to share them just have them come to www. You may however sell completed FleeceFun.com

## defamatory, libelous or immoral works or any other purpose which is prohib-

## ing objects from patterns for obscene,

### \*You may not use the files or result-

## and claim them as your own

### duction to be sold in whole or in part. \* You may not claim these patterns \*You may not modify these patterns as your own.

The free patterns are not for repro-

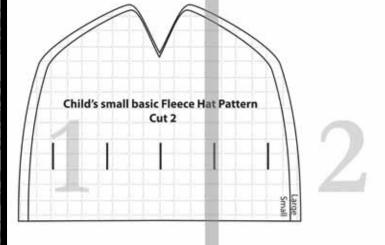
Price: Free!

Please Remember:

ited by law.

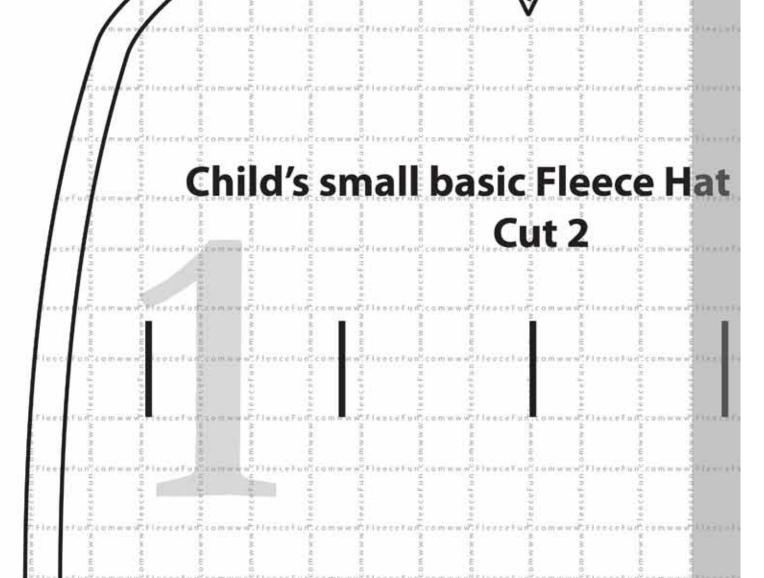
## Map 2 pieces

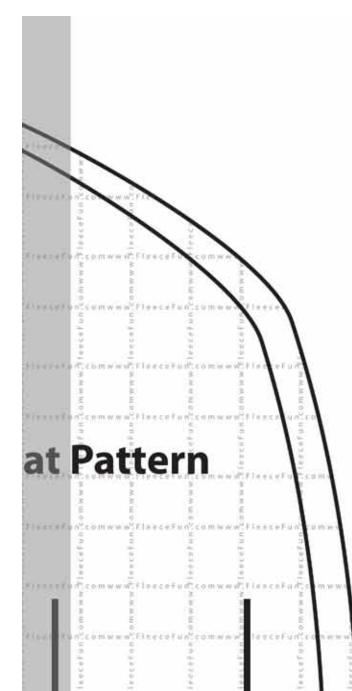
Confused on how to assemble the pattern? No worries! Just click here for an easy step by step video to show you how to assemble the pattern.



# You might also like:







Small

Large



