Your ad could be here contact angel@ fleecefun.com for details

FleeceFun



Puppy

Child size

A printed out version of this

1/3 yard polar fleece (you could

actually make several from this)

Materials you will Need:

1/8 contrasting fleece

You can find the instuctions here.

pattern.

thread

Size: Baby to Adult

have agreed to these terms. Halloween Hat Pack 2


terms of use at anytime *By downloading this pattern you

empolyees.

be a sole proprietorship with 3 or less

items you have sewn from the pattern - as long as on the sales tag you credit

"Pattern by www.fleecefun.com" and if Pattern by www.neecetum.com and a selling on the internet you must have it in the internet description as "Pattern by www.fleecefun.com", You must also





* I reserve the right to modify the

Price: Free!

The free patterns are not for repro-

*You may not modify these patterns

ing objects from patterns for obscene, defamatory, libelous or immoral works or any other purpose which is prohib-

* You may not re-post the patterns

or tutorials to the web or email them another person - if you want to share them just have them come to www. You may however sell completed

duction to be sold in whole or in part. * You may not claim these patterns

and claim them as your own *You may not use the files or result-

Please Remember:

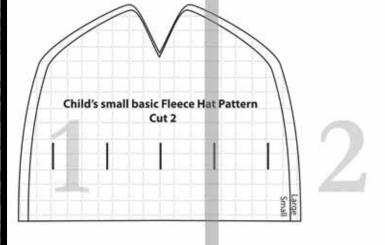
as your own.

ited by law.

FleeceFun.com

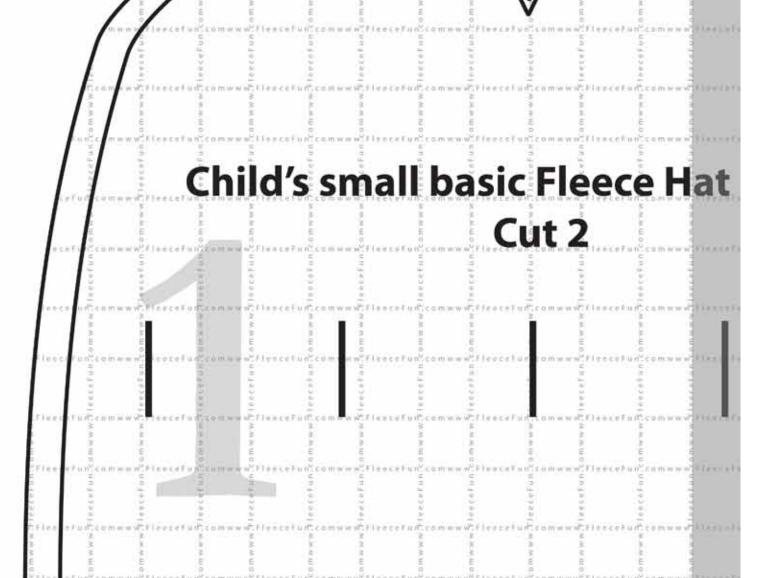
Map 2 pieces

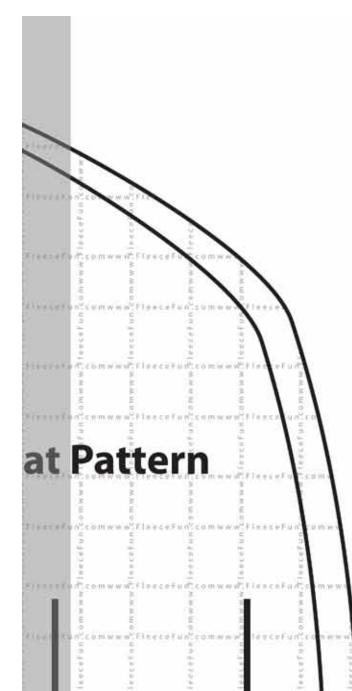
Confused on how to assemble the pattern? No worries! Just click here for an easy step by step video to show you how to assemble the pattern.



You might also like:







Small

Large



