

Flannel Nightgown

by GraciousThreads.ca Copyright 2017 Fleece Fun All Rights Reserved

PRINT:

Ensure that the test box measures 1". If not, the sizing of your garment will not be correct. For best results, select no scaling and print from Adobe Reader, not your internet browser.

ASSEMBLE:

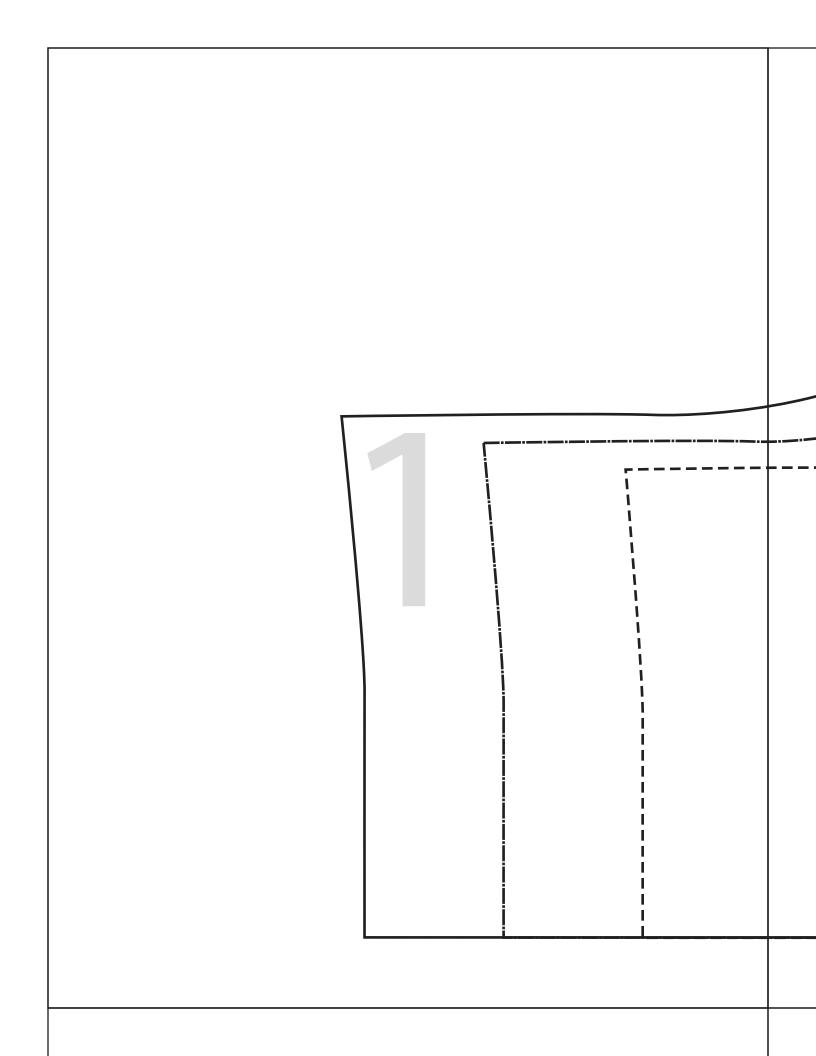
No trim method: overlap the margins so that the black boxes are aligned and tape or glue.

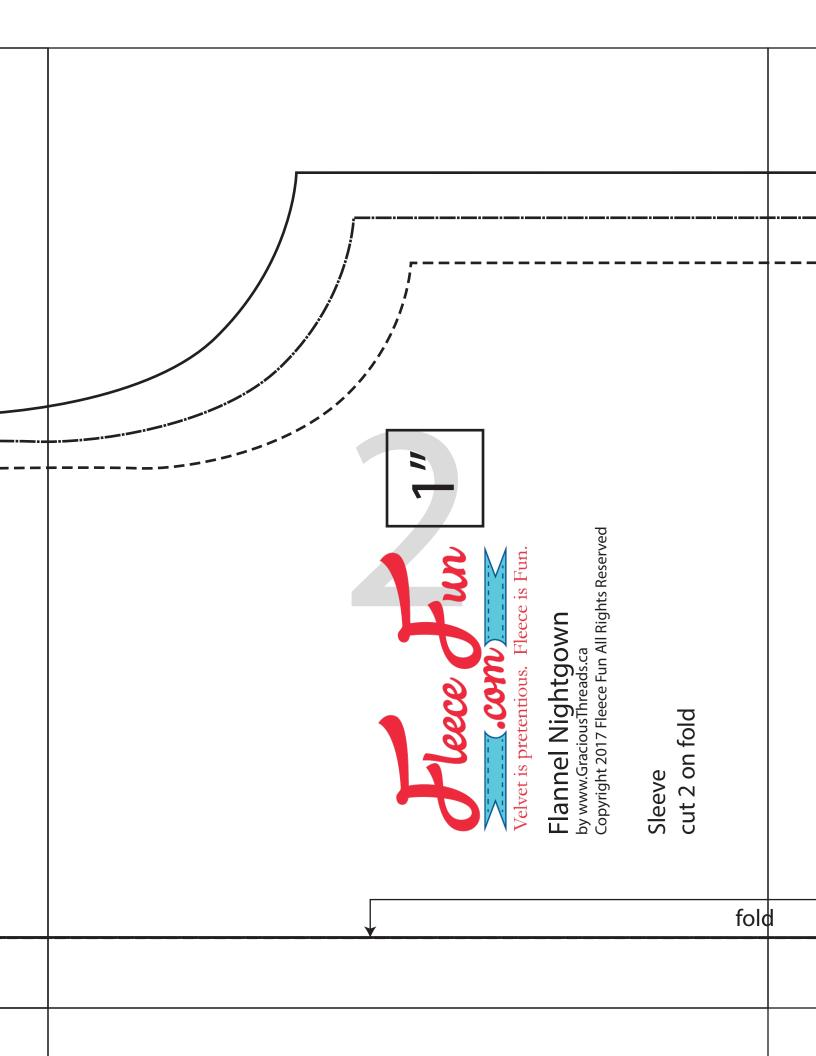
Trim method: trim off the margins using the black boxes as your guide. Butt the edges of the trimmed pattern pieces together and tape.




Please Remember:

- * The free patterns are not for reproduction to be sold in whole or in part.
- * You may not claim these patterns as your own.
- *You may not modify these patterns and claim them as your own
- *You may not use the files or resulting objects from patterns for obscene, defamatory, libelous or immoral works or any other purpose which is prohibited by law.
- * You may not re-post the patterns or tutorials to the web or email them another person if you want to share them just have them come to www.FleeceFun.com
- You may however sell completed items you have sewn from the pattern as long as on the sales tag you credit "Pattern by www.fleecefun.com" and if selling on the internet you must have it in the internet description as "Pattern by www.fleecefun.com". You must also be a sole proprietorship with 3 or less empolyees.
- You may not mass duplicate these patterns (no more than 3 hard copies) without my permission
 - * I reserve the right to modify the terms of use at anytime
- *By downloading this pattern you have agreed to these terms.
- This pattern is copyrighted any reproduction of the instructions or pattern without written consent by Angel Peterson is prohibited.







size 4/5	size 6/7	size 8/9	

